



## **HOW TO GET TO CA' POZZO INN:**

### **FULL GUIDE - ALL ROUTES**

From the airport of Venice Marco Polo (VCE)	page 2
From Venice Santa Lucia train station	page 5
From Piazzale Roma, arriving by car	page 7
From the Tronchetto parking lot or the Maritime Cruise Terminal	page 9

### From the airport of Venice - Marco Polo (VCE)



From the international airport of Venice-Marco Polo you have to choose which means of transport you prefer to use to reach the lagoon. There are several options that allow you to arrive either at Piazzale Roma, from where you will need to walk or take the vaporetto (waterbus), or use water transportation to get as close as possible to the Guglie, the area where Ca' Pozzo Inn is located.



### **AUTOBUS**

ACTV - Linea 5

Point of departure: in front of the terminal

Point of arrival: Piazzale Roma (Venice)

Travel time: Piazzale Roma (23 minutes)

Ticket office: in the Arrivals area

### **ATVO AIR TERMINAL**

Point of departure: in front of the terminal

Point of arrival: Piazzale Roma (Venice)

Travel time: Piazzale Roma (20 minutes)

Ticket office: in the Arrivals area



### WATER TRANSPORT

### ALILAGUNA - ORANGE LINE

Point of departure: Dock (on exiting from the Arrivals hall, look for the covered walkway on the left and follow the walkway for 7 minutes until you reach the dock)

Point of arrival: San Marco, Rialto, Fondamenta Nuove, Le Guglie

Travel time: F. Nuove (38 minutes), Lido (58 minutes), San Marco (1 hour and 12 minutes), Rialto (57 minutes), Guglie (42 minutes)

Ticket office: Dock

### PRIVATE WATERTAXI

Point of departure: Dock (on exiting from the Arrivals hall, look for the covered walkway on the left and follow the walkway for 7 minutes until you reach the dock)

Point of arrival: depending on the destination

Travel time: depending on the destination

Ticket office: on board



### **TAXI**

### **RADIOTAXI COOP**

Point of arrival: in front of the terminal

Point of arrival: depending on the destination

Travel time: depending on the destination

Ticket office: on board



## FROM PIAZZALE ROMA TO CA' POZZO INN ON FOOT OR BY VAPORETTO (WATERBUS)

From Piazzale Roma continue towards the Venezia Santa Lucia train station by crossing the "Ponte della Costituzione" (Calatrava Bridge).

Cross the bridge and continue walking straight ahead until you see the Venezia Santa Lucia train station on your left. From here you can take the vaporetto (waterbus) or continue on foot.



Ponte della Costituzione (Calatrava)

### **BY VAPORETTO (WATERBUS)**

If you choose to take the vaporetto (waterbus), go to pier D and take the waterbus that goes in the direction of 4.2 or 5.2 and get off at the "Guglie" stop.



Pier D



Kiosk and Ponte delle Guglie



Sotoportego Ca' Pozzo



### **ON FOOT**

If you choose to walk, continue straight, leaving the station on your left.

Continue walking in the direction of San Marco, leaving the "Ponte degli Scalzi" on your right.

Walk along "Lista di Spagna" until you reach a square called "Campo San Geremia".

From here, take the street on the left corner, always continuing in the direction of San Marco, and you will find yourself in front of the "Ponte delle Guglie".

Cross the "Ponte delle Guglie", turn left along the canal and after a few meters turn right into "Sotoportego Ca' Pozzo", next to the bakery.

Go through the underpass until the end of the alley where you will find the entrance to Ca' Pozzo Inn.




Lista di Spagna



"Per Rialto" sign

street on the left corner of "Campo San Geremia"



Turn left after crossing "Ponte delle Guglie" Bridge



Sotoportego Ca' Pozzo on your right, next to the bakery



### **From Venice Santa Lucia Train Station**

Once you arrive at the Venezia Santa Lucia train station, you can choose whether to walk to Ca' Pozzo Inn (approx. 7 min) or take the vaporetto (waterbus).



### **BY VAPORETTO (WATERBUS)**

If you choose to take the vaporetto (waterbus) instead, go to pier D, which is in front of the station on your right, and take the waterbus that goes in the direction of 4.2 or 5.2 and get off at the "Guglie" stop. (see the section BY WATERBUS on the previous page for more details).



Pier D



Kiosk and Ponte delle Guglie



Sotoportego Ca' Pozzo



### **ON FOOT**

If you choose to walk, exit the station, go to the left and continue walking towards San Marco, leaving the "Ponte degli Scalzi" on your right.

Walk along "Lista di Spagna" until you reach a square called "Campo San Geremia".

From here, take the street on the left corner, always continuing in the direction of San Marco, and you will find yourself in front of the "Ponte delle Guglie".

Cross the "Ponte delle Guglie", turn left along the canal and after a few meters turn right into "Sotoportego Ca' Pozzo", next to the bakery.

Go through the underpass until the end of the alley where you will find the entrance to Ca' Pozzo Inn.




Lista di Spagna



"Per Rialto" sign

street on the left corner of "Campo San Geremia"



Turn left after crossing "Ponte delle Guglie" Bridge



Sotoportego Ca' Pozzo on your right, next to the bakery

### From Piazzale Roma arriving by car



The A.V.M. S.p.A. City Parking Garage is the largest parking facility in Piazzale Roma (car terminal with the quickest the easiest access to the historic centre of Venice).

### **PIAZZALE ROMA**

Santa Croce 496 30135 - Venezia Tel. 041-2722394 e 041-2722395



# FROM PIAZZALE ROMA TO CA' POZZO INN ON FOOT OR BY VAPORETTO (WATERBUS)

From Piazzale Roma continue towards the Venezia Santa Lucia train station by crossing the "Ponte della Costituzione" (Calatrava Bridge).

Cross the bridge and continue walking straight ahead until you see the Venezia Santa Lucia train station on your left. From here you can take the waterbus (vaporetto) or continue on foot.



Ponte della Costituzione (Calatrava)

### **BY VAPORETTO (WATERBUS)**

If you choose to take the vaporetto (waterbus), go to pier D and take the waterbus that goes in the direction of 4.2 or 5.2 and get off at the "Guglie" stop.



Pier D



Kiosk and Ponte delle Guglie



Sotoportego Ca' Pozzo



#### **ON FOOT**

If you choose to walk, continue straight, leaving the station on your left.

Continue walking in the direction of San Marco, leaving the "Ponte degli Scalzi" on your right.

Walk along "Lista di Spagna" until you reach a square called "Campo San Geremia".

From here, take the street on the left corner, always continuing in the direction of San Marco, and you will find yourself in front of the "Ponte delle Guglie".

Cross the "Ponte delle Guglie", turn left along the canal and after a few meters turn right into "Sotoportego Ca' Pozzo", next to the bakery.

Go through the underpass until the end of the alley where you will find the entrance to Ca' Pozzo Inn.




Lista di Spagna



"Per Rialto" sign

Street on the left corner of "Campo San Geremia"



Turn left after crossing "Ponte delle Guglie" Bridge



Sotoportego Ca' Pozzo on your right, next to the bakery



### From Tronchetto Car Park/Marittima Cruise Terminal

Take the **People Mover** monorail and get off at the "Piazzale Roma" stop, the last stop on the line (Tronchetto - Marittima - Piazzale Roma).



People Mover - Tronchetto



People Mover - Marittima

## FROM PIAZZALE ROMA TO CA' POZZO INN ON FOOT OR BY VAPORETTO (WATERBUS)

From Piazzale Roma continue towards the Venezia Santa Lucia train station by crossing the "Ponte della Costituzione" (Calatrava Bridge).

Cross the bridge and continue walking straight ahead until you see the Venezia Santa Lucia train station on your left.

From here you can take the waterbus (vaporetto) or continue on foot.



Ponte della Costituzione (Calatrava)

### BY VAPORETTO (WATERBUS)

If you choose to take the vaporetto (waterbus), go to pier D and take the waterbus that goes in the direction of 4.2 or 5.2 and get off at the "Guglie" stop.



Pier D



Kiosk and Ponte delle Guglie



Sotoportego Ca' Pozzo



#### **ON FOOT**

If you choose to walk, continue straight, leaving the station on your left.

Continue walking in the direction of San Marco, leaving the "Ponte degli Scalzi" on your right.

Walk along "Lista di Spagna" until you reach a square called "Campo San Geremia".

From here, take the street on the left corner, always continuing in the direction of San Marco, and you will find yourself in front of the "Ponte delle Guglie".

Cross the "Ponte delle Guglie", turn left along the canal and after a few meters turn right into "Sotoportego Ca' Pozzo", next to the bakery.

Go through the underpass until the end of the alley where you will find the entrance to Ca' Pozzo Inn.



Lista di Spagna



"Per Rialto" sign

Street on the left corner of "Campo San Geremia"



Turn left after crossing "Ponte delle Guglie" Bridge



Sotoportego Ca' Pozzo on your right, next to the bakery